

DAVID KINGSBURY



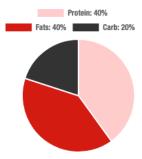
Your food

For our food system you eat 3 meals from the menu each day. Each meal is equal calories and macros so they are completely interchangeable.

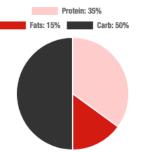
You are to have 1 snack per day.

Food listed in the recipes is based on raw weight, unless otherwise suggested in the recipe.

MACROS FOR YOUR MEALS



MACROS FOR YOUR SNACKS



DAVID KINGSBURY

Eating Out

As part of a healthy and balanced lifestyle eating out and eating socially is important. I don't suggest your sacrifice all social scenarios as this will make the plan impossible to follow long term.

Top tips for eating out

Calories are king. Make sure you still get your daily calories correct for the day. You can do this by choosing the smart choice on the restaurant menu so the meal you have is equal calories to the meal on your plan.

If you know you will be overindulging you can adapt your menu to fit it in. You could skip a meal that day for example. The key is to still hit the correct calories that day.

Try not to overindulge and select multiple courses and deserts.

Be fussy. When eating out the kitchen will be able to adapt their menu to suit your needs. If this means asking them to swap chips for green veg then do it.

Just be aware of how many calories you are consuming in your meal as you can easily sabotage a week of training and healthy eating with a day or two of bad food choices and calorie surplus.



DAVID KINGSBURY



Food Prep

Whilst I wholeheartedly believe food doesn't have to be boring. I also acknowledge and promote that organisation is key.

Fail to prepare then prepare to fail.

You need to be organised to get the most out of this plan. If you don't stay on top of your menu you will be relying on luck to bring the calories in correctly every day.

Tips

Multiply the meal quantities for the number of meals/days you are preparing for and cook enough of the food for this.

Then divide the food out for the numbers of meals you have prepared for.

Bulk buy to save money and time Freeze to keep life expectancy, berrries etc


DAVID KINGSBURY

Too much food?

The calories on the plan are calculated exactly for you based on the questionnaire you submitted. I suggest you follow the plan exactly for 4 weeks and trust in the way it works.

If at the end of the 4 weeks you feel you have not lost weight and have followed the plan exactly you can adjust your progress update questionnaire when you have to update your information.

It could be that your activity isn't intense enough, the calories you receive are based on your hours of activity amongst other things. You can cut the hours back in your next progress update so this will reduce the calories. You can then maintain or increase your level of activity to increase the negative energy balance.



Recipes

.

DAVID KINGSBURY



INGREDIENTS

Bread wholemeal	76 g
Eggs	3 small
Ham	127 g
Mushrooms	63 g
Spinach	25 g
Tomatoes	30 g



MAKES ONE CALCULATED PORTION

STEPS

Ham & mushroom omelette

Chop all the ingredients, and put a frying pan on to heat up

• Add the chopped ham, mushroom, spinach and tomatoes and heat for 2 - mins

• Mix the eggs and add to the mix, move around the pan as its starts to solidify, stop moving

• Flip the omelette and serve with toast

DAVID KINGSBURY



INGREDIENTS

Bread	46 g
Whey Protein	63 g
Peanut butter wholegrain	44 g





STEPS

Peanut butter toast & shake

Toast the bread and spread with the peanut butter

• In a shaker or blender, add the whey and water and mix

• Enjoy



Mixed berries frozen	51 g
Oat flakes rolled	38 g
Whey protein	63 g
Yogurt Greek plain whole	152 g





STEPS

Quick berry porridge

Put all the ingredients in a bowl and mix together
Keep a few berries to place on the top
Leave overnight to soften
Enjoy



Apple juice	76 g
Avocado	114 g
Bananas	95 g
Mixed berries frozen	44 g
Whey Protein	76 g






STEPS

Breakfast shake

• Place all the ingredients in a blender • Add some ice if you like, blend and enjoy

Add extra water if required



Avocado	76 g
Beef slices (Deli)	228 g
Table Water Crackers	31 g
Horseradish	20 g
Rocket leaves	25 g
Tomatoes	108 g





STEPS

Beef & horseradish deli box

• Weigh all the ingredients

Plate up and serve with the horseradish

• A great meal on the go!



Beef sirloin steak	241 g
Mixed Salad Leaves	51 g
Oil olive	1.5 tbsp
Red onions	13
Red peppers	30 g
Pitta bread wholemeal	44 g
Tomatoes	108 g





STEPS

Open steak sandwich

• Warm a griddle pan on the hob

• Lightly warm the pitta bread and then remove

Slide the vegetables

Cook the steak as preferred, for the last 2 mins add the veg

• Serve on the pitta and add the salad



Bread sourdough	57 g
Chicken breast	228 g
Mayonnaise	25 g
Mustard Dijon	10 g
Rocket leaves	25 g





STEPS

Chicken Dijon open sandwich

• Lightly toast the bread,

Mix the chopped chicken, mayo and mustard together

• Serve on the toast and enjoy!



Blackbean Spaghetti	133 g
Red onions	24 g
Red Pesto	61 g
Spinach	51 g





STEPS

Blackbean spaghetti & pesto - V

Boil a large pan of water

• Chop the red onion and dry fry

Cook the blackbean spaghetti and mix the onions, pesto and spinach and warm for 2 mins

• Enjoy



Chicken breast	253 g
Teriyaki Sauce	19 g
Sesame Oil	5 tsp
Pak choi	101 g
Basmati Rice	101 g





STEPS

Teriyaki chicken with rice

• Rinse rice, add to a pan with twice the weight of water and salt, cook without stirring for 15 minutes.

Heat oil in a pan, add thinly sliced chicken and cook through

^a Add the pak choi for the last 5 mins and mix with the sauce

Serve and enjoy.



Coriander fresh	5 g
Lemon juice fresh	6 g
Oil olive	1.5 tbsp
Onions	13 g
Fresh Parsley	5 g
Quinoa red and white	57 g
Tomatoes	63 g
Tuna canned	215 g
Yogurt Greek plain whole	57 g



STEPS

Quinoa Tuna Salad

• Rinse the quinoa under cold water. Tip into a saucepan, cover with water and bring to the boil. Reduce the heat and simmer for 15 mins until the grains have swollen but still have some bite. Drain, then transfer to a bowl to cool slightly.

Chop and mix all the ingredients add lemon and oil and mix all together

• Enjoy



Naan bread	65 g
Red Cabbage	86 g
Chicken Breast	228 g
Cucumber	20 g
Tikka Dry Spice	2.5 tsp
Fresh Mint	5 g
Olive Oll	1.5 tsp
Onion	43 g
Yogurt Greek style plain	1.5 tbsp
Lettuce	Large Handful



PORTION

STEPS

Chicken Kebab

- Chop the cabbage, onion and lettuce into fine strips and mix and put on your plate
- Mix the yoghurt, with the chopped cucumber and mint and put to one side
- Warm the oil in a frying pan and add the spice and warm through (don't burn) add the chicken (chopped) and cook until cooked through around 10 12 mins.
- Put the naan bread on the plate, add the chicken and cover in the yoghurt dressing.





Honey	11g
Oat flakes rolled	45g
Oil coconut	2 tsp
Raspberrys dried	18g
Whey protein Vanilla	31g





STEPS

VANILLA RASPBERRY PROTEIN BALLS

• Blend ingredients (keep half the raspberries back) with protein powder. Mix in melted coconut oil and honey

• Then add water a few drops at a time until it forms a sticky thick consistency

• Roll in the crushed raspberries and enjoy, they are also great chilled.



Bagel	80g
Deli Chicken	92g
Light Mayo	2 tsp
Lettuce	few leaves





STEPS

CHICKEN BAGEL

Toast the bagel

• Add the chicken and mayo, then enjoy!



Beetroot	110g
Rolled oats	45g
Almond Milk unsweetened	30ml
Whey protein isolate powder	30g
Honey	2tsp
Cacao powder	1.5tsp





STEPS

RED VELVET BARS

• Place beetroot in a microwave safe bowl, add a tsp of water, cover and microwave for 8 minutes, turning halfway

- If beetroot is soft, remove, otherwise put back in for another couple of minutes
- Preheat oven to 150C
- Peel and mash beetroot with almond milk and honey
- Blend oats to a fine powder, add to beetroot puree with protein powder and cocoa powder
- Press mixture into a tray, bake in the oven for 20 minutes until firm on top, remove, allow to cool, and serve
- •Note: this recipe can be done with pre-cooked beetroot, just skip steps 1 and 2



Whey Protein	60g
Whole milk	80ml
Banana	100g





MAKES ONE CALCULATED PORTION

STEPS

SHAKE & BANANA

• Weigh out the almonds

Make a shake with the protein and milk, add water if needed